KEY PERFORMANCE INDICATORS

	財政年度 FINANCIAL YEAR (百分比 Percentage)						
指標 Indicators	00/01	01/02	02/03	03/04	04/05		
食水水質(100%符合「世界衞生組織」1993年所定 食水水質標準) Fresh Water Quality [100% complies with WHO Guideline for Drinking Water Quality(1993)]	100	100	100	100	100		
海水水質[95%符合水務署所定的水質指標 (04/05 之前為 93%)] Salt Water Quality [95% complies with WSD Water Quality Objectives (93% before 04/05)]	符合指標 Complied with		符合指標 Complied with		符合指標 Complied with		
食水供水水壓(15米至30米) Fresh Water Supply Pressure (15 – 30 metres)	99.4	99.9	100	100	100		
海水供水水壓 (15米) Salt Water Supply Pressure (15 metres)	100	100	100	100	100		

指標 Indicators	00/01	01/02	02/03	03/04	04/05
到場處理故障投訴的時間 Response Time for Attendance to Fault Complaints					
 食水供應故障(在半天內) Fresh Water Supply Fault (within half a day) 	99.4	100	100	100	100
其他(在二十四小時內)Other (within 24 hours)	99.9	100	100	100	100
經預先安排的暫停供水時段 (95%於八小時內) Duration of Planned Suspension of Water Supply (95% within 8 hours)	符合指標 Complied with	符合指標 Complied with	符合指標 Complied with	符合指標 Complied with	符合指標 Complied with
水錶準確程度(偏差程度不超過±3%) Accuracy of Water Meter (inaccuracy not exceeding ± 3%)	91.1	91.5	91.7	92.3	94.3
初步回覆市民的來信(十個曆日) Interim Reply to Correspondence from the Public (10 calendar days)	99.8	99.8	99.5	100	91.7

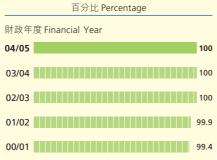
財政年度=由每年四月一日起至翌年三月三十一日止 Financial Year = April 1 to March 31



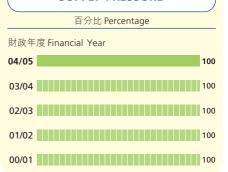
食水水質 FRESH WATER QUALITY



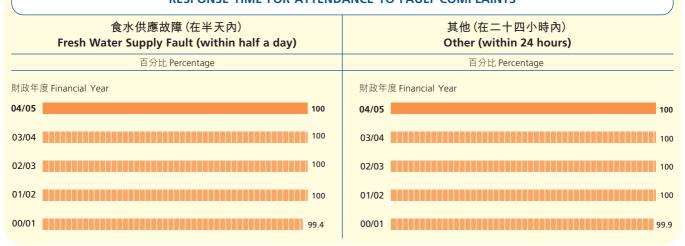
食水供水水壓 FRESH WATER SUPPLY PRESSURE



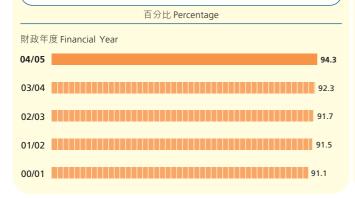
海水供水水壓 SALT WATER SUPPLY PRESSURE



到場處理故障投訴的時間 RESPONSE TIME FOR ATTENDANCE TO FAULT COMPLAINTS



水錶準確程度 ACCURACY OF WATER METER



初步回覆市民的來信 INTERIM REPLY TO CORRESPONDENCE FROM THE PUBLIC

